

PRODUCT SPECIFICATION SHEET

CUSTOMER:	
CUSTOMER MODEL NO.:	
COOLTRON MODEL NO.:	FA2589B11T7C-51
DESCRIPTION:	AC Fan, Ø254x89mm, 115VAC,
	50/60Hz, 1400/1700 RPM
	Dual Ball Bearing, Terminal Lead,
	Thermal Protected
EDITION:	_ A01
ISSUE DATE:	7/22/2019

Products will meet the specifications stated on this data sheet for all future production orders unless a revision has been approved by both parties.

19929 Harrison Ave., Industry, CA 91789 Tel: 909-598-6033 Fax: 909-598-6043 www.cooltron.com

Standards and Specifications of Model: FA2589B11T7C-51 (Thermal Protected)



A. General Specification

	Item		Specification	/ Standard / Condition
01	Outline Dimension	254X89	mm	
02	Bearing	Dual Ball Be	aring	
03	Rated Voltage	AC 115	V (50/60Hz)	
04	Operating Voltage	AC 100	~ 125 V (50/6	60Hz)
05	Rated Current	0.35/0.36	A	Rated Voltage
06	Power Consumption	38/40	W ± 10%	2. 25°C, 65% RH
07	Rated Speed	1400/1700	RPM ± 10%	 Free Air Rated Voltage After 10 Min. Rotating.
08	Maximum Airflow	443.0/525.0	CFM	Rated Voltage AMCA Standard
09	Maximum Static Pressure	8.6/9.8	mm-H ₂ O	Rated Current
10	Noise Level	49.0/53.0	dB (A)	 Rated Voltage Measured in a Non-Echo Chamber ISO 3745 Test Condition
11	Life Expectancy	80,000	hrs at 40°C	L10 at Conf. Level 90%, Rated Voltage
12	Net Weight	1600	Gram	
13	Number of Blade	5	Blades	
14	Rotating Direction	Counter-Cloc	kwise	Looking at Rotor Side
15	Material:		-Cast Aluminum, on Molded of Flar	Painted Black me Retardant Polycarbonate, Black
16	Lead Wire	Terminal Lea	d	
17	Special Function	Without		

B. Electrical Specification

	Item	Specification / Condition
01	Motor Protection	Thermal Protected
02	Polarity Protection	Reverse connection at the rated voltage will not cause any damage
03	Insulation Resistance	100 M Ω / between unshielded wire and frame at 500 VDC/min.
04	Dielectric Strength	Between terminal and housing 1500 VAC for 1 minute.

Model No.:FA2589B11T7C-51 Page 2 of 6

COOLTRON Industrial Supply, Inc.

19929 Harrison Ave., Industry, CA 91789 Tel: 909-598-6033 Fax: 909-598-6043 www.cooltron.com

C. Environmental Specification

	Item	Specification / Condition
01	04 Operating Condition	Temperature: -10°C ~ + 70°C
01 Operating Condition	Humidity: 35% ~ 85% RH	
00	OO Charana Taran anatura	Temperature: -40°C ~ + 85°C
02 Storage Temperature	Storage remperature	Humidity: 35% ~ 85% RH


D. Safety Approvals



Safety Approval	File No.	
CE	CTL1509062557-EC	

E. Label Marking

01: Fan Label Marking



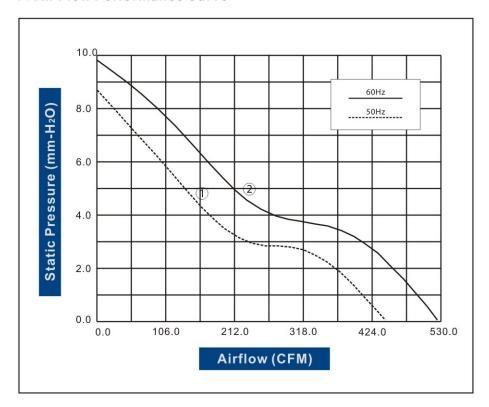
(1)	Safety Approval
(2)	Part Number
(3)	Model
(4)	Rated Voltage
(5)	Current / Power
(6)	Bearing Type
(7)	Motor Protection
(8)	Location

02: RoHS Label Marking:

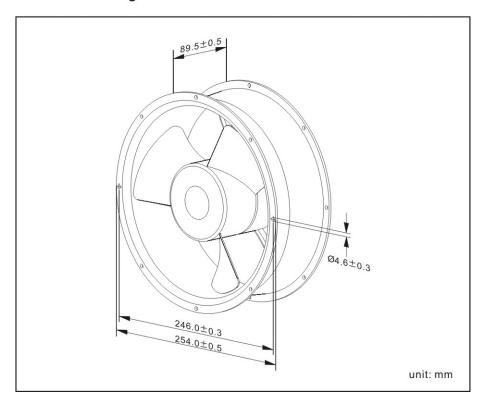


Label	Location
RoHS & Date Code	Fan Outlet Frame

F. Air Flow Performance Curve



G. Model Drawing



COOLTRON Industrial Supply, Inc.

19929 Harrison Ave., Industry, CA 91789 Tel: 909-598-6033 Fax: 909-598-6043 www.cooltron.com

H. Fan Photos



19929 Harrison Ave., Industry, CA 91789 Tel: 909-598-6033 Fax: 909-598-6043 www.cooltron.com

REMARKS

- 1. COOLTRON will not assume responsibility for the performance of the products if the application conditions fall outside the parameters stated forth in this specification.
- 2. A written request should be submitted to COOLTRON prior to approval if abnormality and deviation from this specification is required.
- 3. Please be cautious when fan is being exercised or handled. Damages may be resulted when apply pressure to the impeller or hold the fan by the lead wires or drop the fans to the production platform.
- 4. With exception of suitability of some particular designs, any failure and problems regarding safety of the product caused by the introduction of powder, droplets of water or encroachment of insert in the hub are not guaranteed.
- 5. All general specifications and quality values are measured under condition of free air and fan vertical set up. COOLTRON highly suggests practicing a test when fan apply to a special application.
- 6. COOLTRON fans are not suitable to be used in an environment that contains aggressive or corrosive fluids.
- 7. Always ensure that fans are stored according to the storage temperatures specified. Do not store in an environment with a high humidity level. If the fans were stored for longer than 6 months, it is highly recommended to apply functional testing before shipping.
- 8. Except for the feature of the Lock Rotor Protection specifically stated, this feature is not applied to all fans. COOLTRON highly suggests not to stop the impellers of the working fans such interruption will cause adverse effect.
- 9. During installation, please be cautious. COOLTRON is not responsible for any excess resonance, vibration and subsequent noise caused by incorrect mounting of fans.
- 10. During testing it is important to consider safety at all times. A suitable guard should be fitted to the fan to prevent personal injury.
- 11. All test environments are conducted under the condition of relative (ambient) temperature and humidity at 25 °C, 65%RH. The test result stated above is effective only for unique fan performance.
- 12. The above conditions are examples of extreme application. However they are very important and should receive top priority.

Model No.:FA2589B11T7C-51 Page 6 of 6